



Demo Practice Report Data Quality

Practice Report prepared by Eastern Melbourne PHN from a data extraction from POLAR dated Nov 2018

EMPHN Facilitator -

These reports are available monthly, practices can request additional reports via the following email:

polar@emphn.org.au

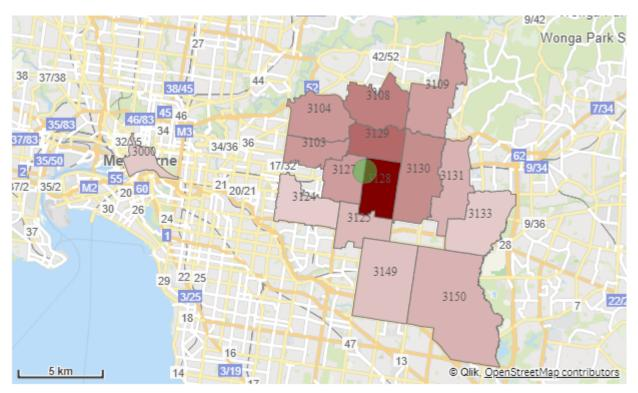
Patient Demographics

Active patient numbers

Measure	Nov 2018
Total Active Patient Population	33,000
RACGP Active Population	13,606

Insights	Actions	Timeframe
On average 1 FTE GP will have 1000-1200 patients. Patient numbers that exceed this may suggest data cleaning activities.		
Is there a current policy on deactivating patients who have not been seen for a number of years?		

Top 15 postcodes by patient count (Active)

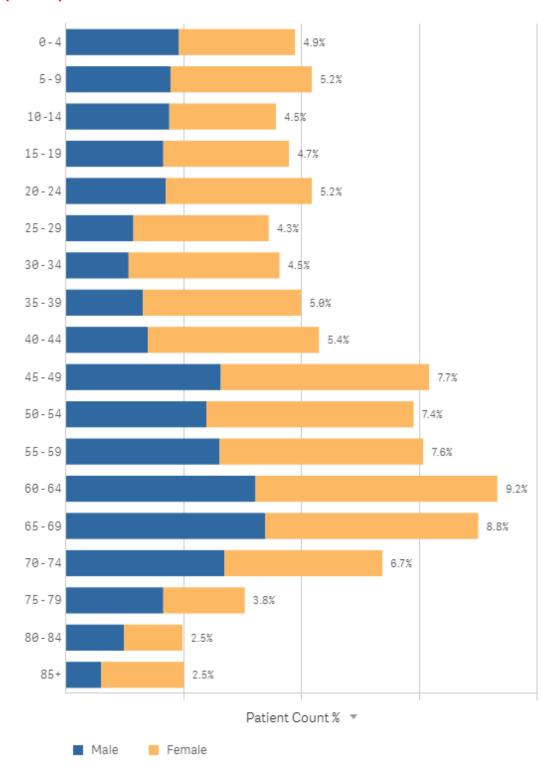


^{*} Currently showing a limited data set.

Legend

Patient Color Legend	Q	
approx. 342 patients and below		
approx. 1,368 patients		
approx. 2,736 patients		
approx. 4,103 patients		

Age Profile (Active)



Insights	Actions	Timeframe

Demographic and Clinical data (RACGP Active)

Measures Recorded	Age Criteria	Nov 2018	EMPHN Benchmark*	Comments
Allergy Recording	All	98.10%	99.86%	RACGP Accreditation standards requires 90% of records have allergy recorded.
Age Recorded	All	100.00%	100.00%	
Ethnicity recorded	All	xxx	xxx	Currently not available in Zedmed RACGP Accreditation Standards require 75% of records have cultural history recorded.
Indigenous status recorded	All	85.32%	99.39%	RACGP Accreditation Standards (Criterion C7.1 Our practice routinely records the Aboriginal or Torres Strait Islander status of our patients in their patient health record)Does the practice have strategies in place to ask the question?
Smoking Status	≥ 15 **	78.17%	97.53%	RACGP Accreditation Standards require 75% of records have a social history recorded that includes Smoking
Alcohol Intake	≥ 15 **	85.66%	98.94%	RACGP Accreditation Standards require 75% of records have a social history recorded that includes Alcohol
Gender Recorded	All	99.97%	100.00%	
BMI	≥18**	58.85%	76.42%	
Postcode	All	99.98%	100.00%	
Suburb	All	100.00%	100.00%	

Note: Practices who do not have matching Clinical and Practice Management Software will not currently see this table.

Note: For this report - BMI figures are based on BMI being recorded with no date range. Smoking is recorded for ≥ 15

Insights	Actions	Timeframe

^{*}The benchmark values are calculated based upon the average of the 10 highest performing practices for each recorded measure.

^{**}SNAP Guidelines recommends smoking status recorded for \geq 10yrs, \geq BMI recording every 2 years \geq 18yrs, Alcohol recording \geq 15yrs

Chronic Disease

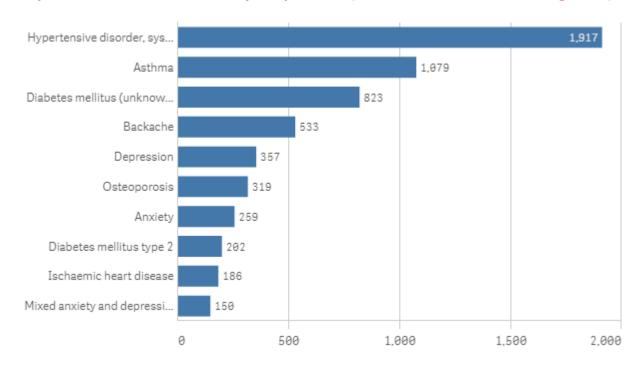
Prevalence of Chronic Conditions in your practice (Active Patients, Active Diagnosis)

Category	Practice Prevalence	EMPHN Catchment Prevalence 2018*	Victorian Prevalence**	National Prevalence**
Respiratory	3.7%	33.3%	31.8%	30.8%
Musculoskeletal	3.5%	20.2%	29.4%	29.9%
Cardiovascular (CVD)^	6.7%	20.5%	18.4%	18.3%
Mental Health	2.0%	14.8%	17.5%	17.5%
Diabetes^^	4.2%	6.7%	5.1%	5.2%
Cancer	8.5%	1.2%	1.4%	1.4%
AOD	0.1%	0.9%	1.0%	1.0%
Chronic Kidney Disease (CKD)	2.5%	0.4%	0.9%	0.9%
Dementia***	0.0%	0.5%	1.5%	1.5%

^{*}EMPHN data is calculated annually, **National Health Survey, 2014-15 ,*** AlHW, 2012 Dementia in Australia ^The definitions of CVD differ between organisations. It's difficult to get consensus when different categories are used. Excludes Hypertension. ^^ Diabetes cases type 2 + 95%

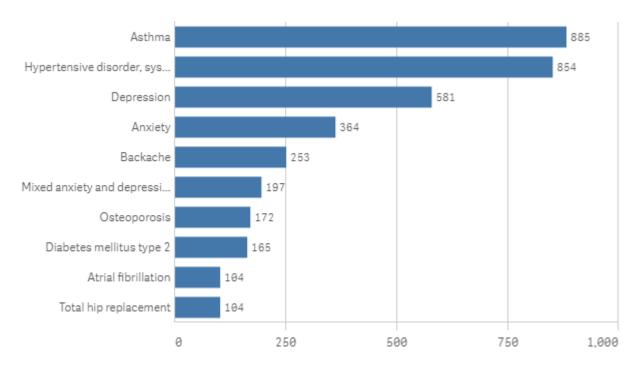
Insights	Actions	Timeframe

Top 10 Chronic Conditions in your practice (Active Patients, Active Diagnosis)



Insights	Actions	Timeframe

Top 10 SNOMED Diagnoses (Active Patients and Active Diagnoses)



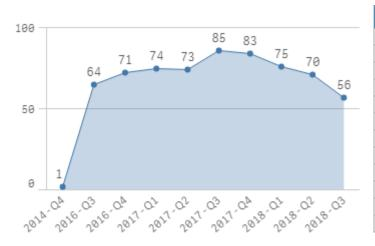
Insights	Actions	Timeframe

My Health Record

Total number and proportion of *Active patients* with a Shared Health Summary (SHS) uploaded (*Active Patients*)

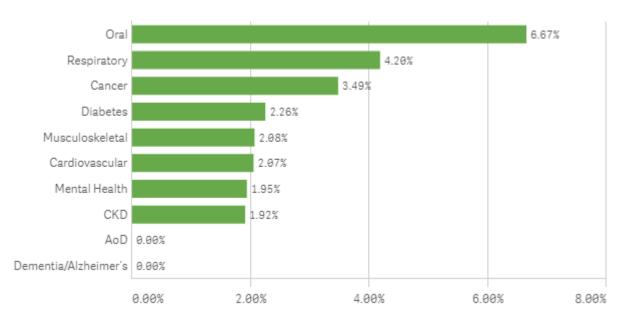
600 SHS Uploads 1.45% of Clinic Patients

Uploaded SHS by provider and practice (*Active Patients***)**



Provider	SHS Uploads
DR A	100
DR B	50
DR C	90
DR D	70
DR E	65
DR F	51
DR G	36
DR H	31
DR I	16
DR J	15
DR K	6
DR L	1

Uploaded SHS by Chronic Disease Category



Insights	Actions	Timeframe
Contact EMPHN for training		